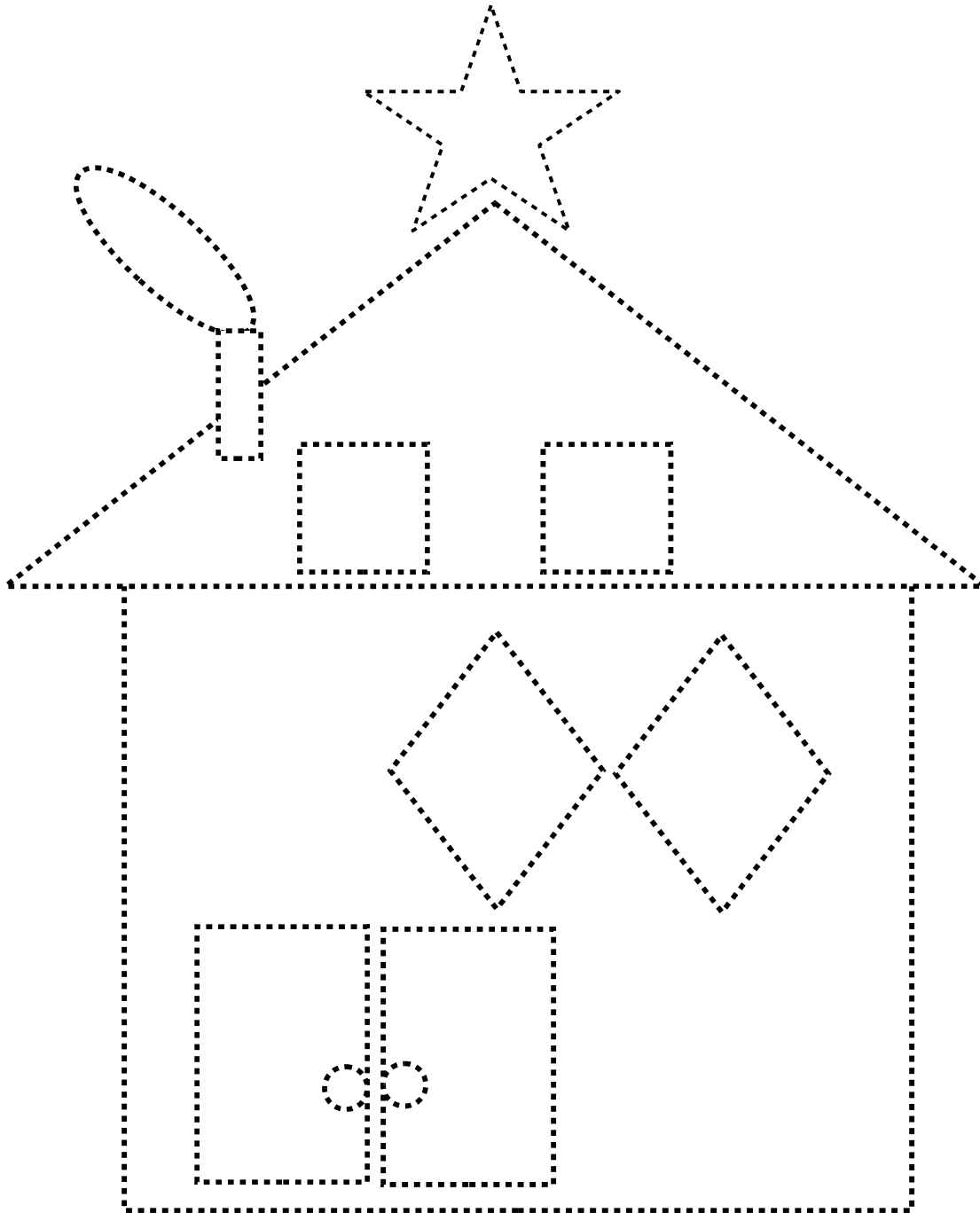




House Shapes Template

This worksheet covers many different shapes. Have your child trace the different shapes of the house. Use the color guide (page 3) to color the house. On page 3 there are also several questions you can ask your toddler or preschooler about the different shapes they see. Page 2 has the different shapes that you can cut out. Then have your child glue the pieces on a piece of construction paper to rebuild their house.



House Shapes



House Shapes Worksheet Questions and Color Guide

Have your toddler or preschooler answer these questions about the shapes they see.

1. How many circles do you see? _____.
2. What shape is the roof? _____.
3. How many rectangles do you see? _____.
4. What shape is the chimney? _____.
5. How many star shapes do you see? _____.
6. What shapes are the windows? _____.
7. How many squares do you see? _____.

Color Guide

Color the biggest square yellow.
Color the smallest rectangle purple.
Color the small squares green.
Color the star pink.
Color the diamond shapes blue.
Color the largest rectangles red.
Color the triangle orange.
Color the circles black.